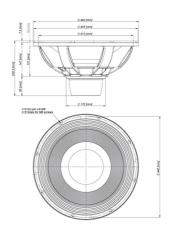


LF drivers - 18.0 Inches





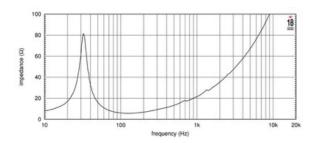
- 96 dB SPL 1W / 1m average sensitivity
- 100 mm (4 in) Interleaved Sandwich Voice coil (ISV)
- 3200 W program power handling
- 70 mm (2,76 in) peak to peak excursion
- Single Demodulating Ring (SDR) for lower distortion
- Composite reinforced straight ribbed cone
- Optimized high grade neodymium magnet assembly
- Recommended for subwoofer usage in compact vented enclosures

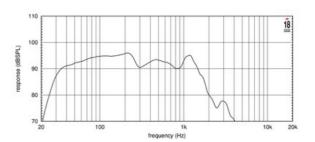
The 18NLW4000 is an 18" (460 mm) extended low frequency loudspeaker, designed for use in vented enclosures. The loudspeaker is designed to withstand high power levels without damage while providing clean and undistorted LF reproduction at a very high SPL. For optimum results we recommend amplifiers able to deliver 3200 Watt program power. The 18NLW4000 features a unique motor featuring a high grade neodymium magnet assembly in a structure optimized for thermal and magnetic efficiency. 18NLW4000 features include a large displacement suspension system which, in conjunction with a composite reinforced, straight ribbed cone, allows an ultra-linear piston action and provides full mechanical control across the entire working range. The 100mm (4 in) state-of-theart voice-coil utilizing Interleaved Sandwich Voice coil (ISV) technology, provides high levels of thermal stability and durability. The ISV technology achieves a balanced linear motor unit exerting an exceptionally high force factor.



18NLW4000 8Ω

LF drivers - 18.0 Inches





SPECIFICATIONS

Nominal Diameter	462 mm (in)
Nominal Impedance	8 Ω
Minimum Impedance	6.0 Ω
Nominal Power Handling ¹	1500 W
Continuous Power Handling ²	3200 W
Sensitivity ³	96.0 dB
Frequency Range	30 - 1800 Hz
Voice Coil Diameter	100 mm (4.0 in)
Winding Material	copper

DESIGN

Triple roll
Straight
Neo
Water,UV repellent
160.0 dm ³ (5.65 ft ³)
35 Hz

PARAMETERS⁴

Resonance Frequency	34 Hz
Re	4.9 Ω
Qes	0.34
Qms	22.0
Qts	0.33
Vas	135.0 dm ³ (4.77 ft ³)
Sd	1130.0 cm ² (175.15 in ²)
Xmax	15.0 mm
Mms	290.0 g
BI	30.0 Txm
Le	2.8 mH
EBP	100 Hz

MOUNTING AND SHIPPING INFO

Overall Diameter	462 mm (18.19 in)
Bolt Circle Diameter	440 mm (17.32 in)
Baffle Cutout Diameter	416.0 mm (16.38 in)
Depth	227 mm (8.94 in)
Flange and Gasket Thickness	26 mm (1.02 in)
Net Weight	9.8 kg (21.61 lb)
Shipping Weight	11.3 kg (24.91 lb)
Shipping Box	
482x482x257 mm	(18.98x18.98x10.12 in)
Baffle Cutout Diameter Depth Flange and Gasket Thickness Net Weight Shipping Weight Shipping Box	227 mm (8.94 in 26 mm (1.02 in 9.8 kg (21.61 lb

- 1. 2 hours test made with continuous pink noise signal within the range Fs-10Fs. Power calculated on rated minimum impedance. Loudspeaker in free air.
- 2. Power on Continuous Program is defined as 3 dB greater than the Nominal rating.
- 3. Applied RMS Voltage is set to 2.83 V for 8 ohms Nominal Impedance.
- 4. Thiele-Small parameters are measured after a high level 20 Hz sine wave preconditioning test.